# **DATA SHEET**

# Patrone Ceiling Surface Spotlight









CL1044 Browned



CL1066 Black-browned

#### Mounting

Surface installation (ceiling). Mounted directly to finished surface with the shade enclosing the circular canopy. For installation we advise you to consult a professionally qualified electrician.

## **Design Features**

Provides ambient, accent and task lighting Compatible with standard GU10 LED

The cylinder luminaire emits glare-free, downwardly directed light Available in pure brass, browned brass and black-browned brass Part of the Patrone Lighting Series

Designed, crafted and finished by hand in Copenhagen, Denmark

## Materials

The fixture of the lamp is made from solid brass. An individually surface treatment of each fixture enhances the material with a refined and unique finish. Variations in colour may occur and must be considered as an inherent and unique part of the hand-finished product.

Category Lighting
Product Type Ceiling lamp

Product Name Patrone Ceiling Surface Spotlight

Main Material Solid Brass

Inner / Outer shade Brass (solid, browned or blackened)

 Canopy
 POM, black

 Dimensions
 D: 60 mm H: 120 mm

 Canopy
 D: 58 mm x H: 22 mm

Net Weight (Kg) 0,32 Environment Indoor

Spare Part Brass Care Kit (not included)

Master Packaging 1

Dimensions Packaging H: 250 mm x D: 80 mm

Gross Weight (Kg) 0,44

Packaging Type Black tube box

Light Source GU10 LED Max 4/50 Watts

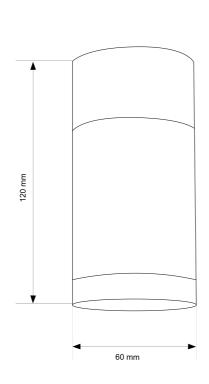
Voltage 220-240V - 50Hz

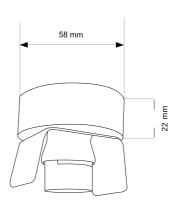
Bulb Included No
Switched No
Dimmer Compatible Yes
Certification CE, Class II
Rating IP20
Variants 3
Lead Time 3 weeks

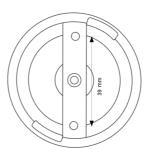
DesignKasper ThorupDesign year2022Country of OriginDenmark



Page 1/2 Issue 1 - 2022 THORUP COPENHAGEN







Please note that some dimensions may vary slightly due to manufacturing tolerances.

Page 2/2 Issue 1 - 2022 THORUP COPENHAGEN